







Survey Results - Week Commencing 8th June 2020

- Results are based on a sample of LAs taken in the W/C 8th June 2020. The sample size varies each week and these results should be used as a general indication of levels and trends.
- Responses represent best reasonable estimates at the date and time the survey is completed, and for some Local Authorities (LAs), may be reported with a week's lag.
- Although this document is not in itself an official statistics release, it and the indicators within it, have undergone a proportionate level of quality assurance.
- Percentages throughout this document may not sum to totals due to rounding

Collection Services



Residual waste: The vast majority (83%) of Waste Collection Authorities/Unitary Authorities (WCAs/UAs) responding to our survey in the W/C 8th June 2020 and who provide residual waste collections, report these to be operating as normal. This is

nevertheless a reduction from previous weeks. Most of the remainder reported experiencing minor disruption.

- **Recycling**: Seven in ten (**70%**) recycling collections are reported to be operating as normal in the W/C 8th June, while minor disruption is reported by **27%** of responding authorities.
- Food waste: Five in six (84%) LAs responding to our survey in the W/C 8th June who provide food waste collections, report these to be operating as normal. 16% of responding authorities continue to report some level of disruption.
- Garden waste: Almost three quarters (72%) of garden waste collection services are reported to be operating as normal in the W/C 8th June, with this figure slightly lower than the W/C 1st June. A further 19% report garden waste collection services to have minor disruptions.
- Clinical waste: Almost all (97%) clinical waste collections (generally ran in over three
 quarters of LAs represented in this survey) are reported to be continuing to operate as
 normal.
- Commercial waste: 55% of LAs responding to our survey in the W/C 8th June report commercial collection services to be operating normally, a decrease on previous weeks, with another 14% reporting operating with minor disruption. The rest of LAs responding in W/C 8th June are operating with moderate disruption.
- **Bulky collections**: The overall situation for bulky collections has improved incrementally since the end of March. **6%** of bulky collections are reported to be unavailable in the W/C 8th June, similar to the results in W/C 1st June. The percentage of collections reported to be operating normally is **63%** in the W/C 8th June.
- Street sweepings: Roughly three in four (76%) street-sweeping and litter collection services provided by responding LAs are reported to be operating normally. 19% are reported to be experiencing minor disruption.
- 66% of **bring banks** are reported to be operating normally in the W/C 8th June by responding LAs. 16% report this service to be experiencing minor disruption and 9%, moderate disruption. 3% report this service to be not available.
- The vast majority **(88%)** of **fly-tipping clearance** collections are reported to be operating as normal in the W/C 8th June. **7%** are reported to be in operation but with minor disruption.

	Operating normally	Minor disruption	Moderate disruption	Severe disruption	Service not available	
Residual	83%	17%	1%	0%	0%	

Recycling	70%	27%	2%	0%	1%
Food	84%	14%	1%	0%	1%
Garden	72%	19%	5%	0%	3%
Clinical	97%	2%	0%	0%	1%
Commercial	55%	14%	31%	0%	0%
Bulky	63%	22%	9%	0%	6%
Bring Banks	66%	16%	9%	6%	3%
Fly-Tip Clearance	88%	7%	4%	0%	0%
Street Sweeping	76%	19%	4%	1%	0%

Disposal Services

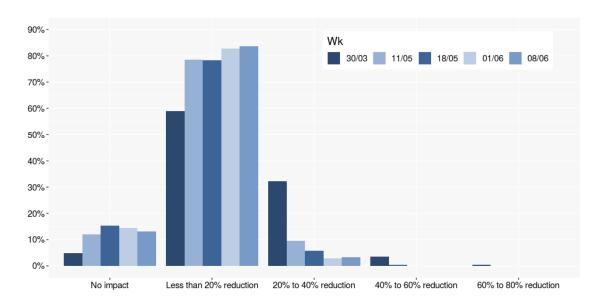


- Nearly all landfilling and Energy from Waste (EfW) disposal services utilised by LAs responding to our survey are reported to be operating as normal in the W/C 8th June 2020. This has been a relatively constant picture since the W/C 30th March.
- Material Recycling Facilities (MRFs): Greater levels of disruption have been consistently reported for recycling disposal services than residual by survey respondents, and this trend continues to be the case in the W/C 8th June. Just slightly more than four in five (82%) MRF services used by LAs responding to our survey are reported to be operating as normal, while 14% are reported to be operating but with minor disruption.
- Transfer stations: As in previous weeks, most transfer stations (93%) are reported to be continuing to operate without any disruption by LAs responding to our survey in the W/C 8th June.
- Household Waste Recycling Centres (HWRCs): In the W/C 8th June, around four in five (81%) responding LAs report minor or moderate levels of disruption among HWRCs that are in operation.

- Mechanical Biological Treatment (MBT): MBT services are reported to in normal operation for almost all (94%) of the relatively small proportion of responding authorities where this is a disposal service (just under a quarter). The remainder report experiencing minor disruption.
- Open Windrow Composting (OWC): OWC services are reported to be operating as normal by 96% of responding LAs this week.
- The majority of (96%) In-Vessel Composting (IVC) and Anaerobic Digestion (AD) services are reported to be operating as normal by LAs responding to our survey in the W/C 8th June.

	Operating normally	Minor disruption	Moderate disruption	Severe disruption	Service not available
Landfill	100%	0%	0%	0%	0%
EFW	96%	4%	0%	0%	0%
MRF	82%	14%	4%	0%	0%
HWRC	19%	40%	41%	1%	1%
Transfer Stations	93%	6%	1%	0%	0%
МВТ	94%	6%	0%	0%	0%
owc	96%	2%	2%	0%	0%
IVC/AD	96%	4%	0%	0%	0%

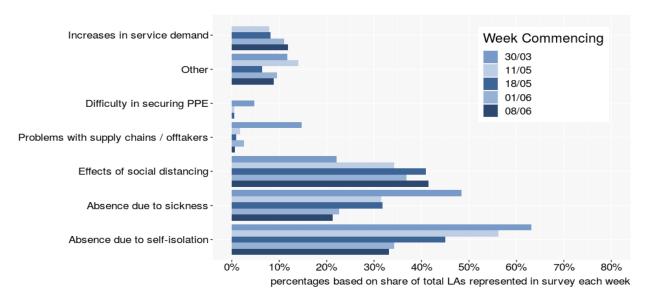
Staff Absence Levels



- In the W/C 8th June 2020, **13**% of LAs reported experiencing no impact on operational staffing levels. This figure is three times greater than that reported in the W/C 30th March, though slightly less than in the last survey (W/C 1st June)
- **84%** of LAs reported a 'less than 20% reduction 'on staffing levels, a little bit higher level to the week before.
- 3% of LAs reported a '20-40% reduction' on staffing levels and no LAs reported a greater than '20-40% reduction in the W/C 8th June. Instances of the worst levels of disruption for staffing levels have continued to fall since the W/C 30th March.

Reasons for Service Changes

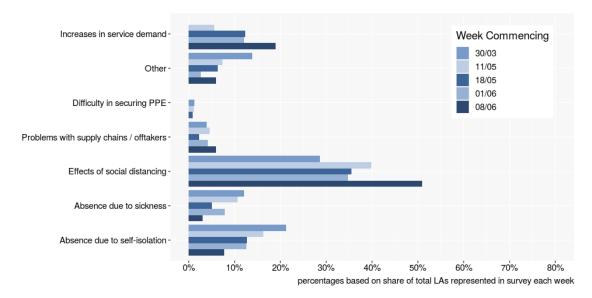
Collection



Percentages may sum to greater than 100%, as responding LAs can state more than one reason

- In the W/C 8th June, the greatest reported cause for disruption to collection services by responding LAs, where this is arising, is the effects of social distancing, highlighted by 41% of LAs. This was followed by absence due to self-isolation as the second greatest reported cause for disruption, which was identified by 33% of responding LAs in the W/C 8th June.
- **Absence due to sickness** is reported to be a cause for disruption to collection services by **21%** of LAs, a similar percentage to our previous week's survey.
- As in the two weeks prior, roughly one in eight (12%) LAs responding to our survey in the W/C 8th June continue to highlight major increases in demand for services as a cause for disruption to collection services.
- Problems with offtakers were identified by 1% of LAs as a cause for disruption, with this figure having fallen incrementally each week. For those experiencing problems with offtakers, the material stream impacted is reported to be co-mingled waste (cans/plastics/fibre/glass). The sole reason reported for this issue was limitations on volumes of waste being accepted by offtakers, with this causing LAs to be unable to place '25% 50% of materials'.
- **'Other reasons'** for disruption were highlighted by **9%** of LAs. These include certain services not being fully functional, and changes in collection services recently implemented.

Disposal



Percentages may sum to greater than 100%, as responding LAs can state more than one reason

- The effects of social distancing continue to be the greatest reported cause of disruption to disposal services among responding LAs, reported by 51% in the W/C 8th June.
- Major increases in service demand, the next greatest reported reason, has been highlighted by 19% of responding LAs as a cause for disruption. This figure is almost three times greater than when it was first reported in the W/C 27th April.
- Staff absences due to self-isolation is the third highest reported cause of disruption to disposal services, reported by 8% of responding LAs in the W/C 8th June.
- Problems with supply chains/offtakers were highlighted by 6% of respondents in the W/C 8th June. For those experiencing supply chain problems at the disposal stage, the waste stream impacted is co-mingled materials (cans/plastics/fibre and glass). The main reason reported for this issue was limitations on volumes of waste being accepted, with LAs mainly being unable to place 'under 15% of materials'. Difficulty in meeting input quality specifications was also mentioned as a reason this week.
- Other reasons were highlighted by 6% of LAs.
- Staff absences due to sickness has been highlighted by 3% of responding LAs as a cause for disruption.

Changes in Waste Arisings

(Excluding Withdrawn Services)

	+100% increase	50-100% increase	20-50% increase	0-20% increase	No impact	0-20% decrease	20-50% decrease	50-100% decrease
Residual	1%	3%	22%	58%	13%	1%	0%	1%
Recycling	2%	5%	35%	47%	10%	1%	0%	1%
Food	1%	6%	18%	39%	21%	14%	0%	1%
Garden	3%	10%	25%	32%	17%	12%	1%	0%
Clinical	0%	0%	0%	8%	90%	2%	1%	0%
Commercial Waste	0%	0%	1%	0%	7%	35%	29%	28%
Bulky	1%	1%	10%	22%	40%	22%	3%	0%
Bring Banks	2%	5%	16%	29%	30%	3%	3%	11%
Fly-Tip Clearance	1%	3%	10%	46%	33%	3%	1%	3%
Street Sweepings/ Litter	1%	0%	8%	13%	48%	22%	7%	2%
HWRCs	0%	3%	6%	14%	25%	20%	22%	11%

- **Residual**: **84%** of LAs represented in our survey in the W/C 8th June continue to report higher than usual residual waste arisings. **58%** reported increases to be in the region of '0-20% greater than normal', **22%** reported increases to be in the region of '20-50% greater than usual', **3%** reported waste arising levels to be '50-100% 'greater than usual, and **1%** reported increases of over 100%.
- **Recycling**: The vast majority (89%) of LAs responding to our survey in the W/C 8th June reported recycling waste arisings to be greater than usual, with around half of those LAs reporting increases to be in the region of '0-20%'.
- Higher than usual arisings of collected food and garden waste are reported by 64% and 70% of LAs, respectively. Over a fifth (21%) report arisings to be about the same for food waste stream, whereas 17% report that for garden waste
- Two fifths (40%) of LAs report bulky waste collection tonnages to be 'about the same' this week, with 34% reporting collected tonnages to be greater than usual, while 25% report less than usual collected tonnages.

- The vast majority (90%) of LAs continue to report collected clinical waste arisings to be at a similar level to what is typical.
- Over half of authorities (52%) reported a greater than usual level of collected waste from bring banks.
- **Fly-tip clearance**: Three in five responding LAs (**60%**) report greater than usual volumes of collected fly-tipped waste, similar to one week prior (58%). **46%** report increases to be in the region of '0-20%' and **10%** '20-50%'. Roughly a third (**33%**) of respondents reported collected tonnages were as typical.
- **Commercial**: **92**% of respondents highlighted a reduction in collected commercial waste arisings relative to usual. This is a larger percentage than the previous week.
- Street sweepings/Litter: Almost half of respondents (48%) report arisings to be at a similar level to what is typical, with another 31% reporting tonnages being lower than normal, with a '0 20%' decrease being the largest percentage decrease.
- **HWRCs**: One in four responding LAs (25%) report collected tonnages at their HWRCs to be typical. Around a half of responding LAs (53%) report a reduction in collected tonnages, with a '20-50%' reduction being the largest reduction reported.